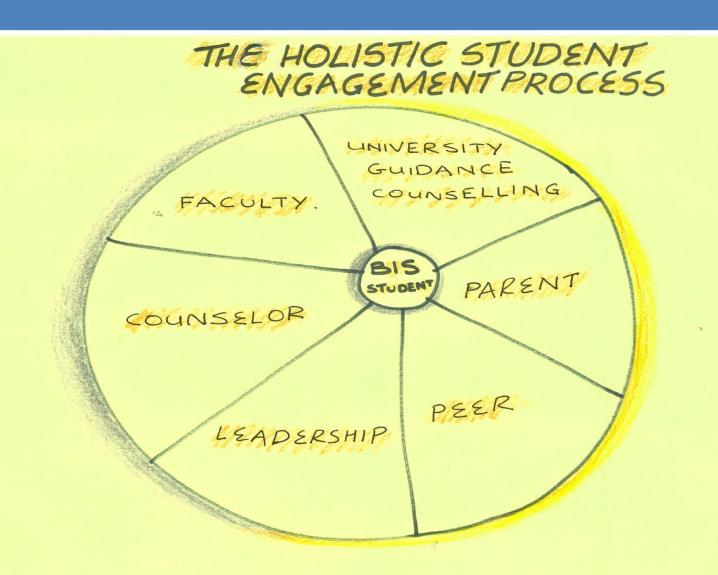
IB DIPLOMA PROGRAMME @ BIS





Results for May 2019



- 30 students were awarded the Diploma
- 2 students achieved a score of 44/45 points
- 14 students obtained 40+ points out of 45
- Average score obtained by the class was 39 points compared to world average of 30 points
- Average grade was 6 out of 7
- Average bonus points obtained is 2.38 out of 3



Globally



- Largest examination session in the history of the IB
- 1,69,836 students from 3083 schools appeared for the session

- Average score received by students in the Asia Pacific region is approx 33 out of 45 points.
- Average score received by students worldwide is approx 30 out of 45 points.



BIS statistics (May 2015-19)

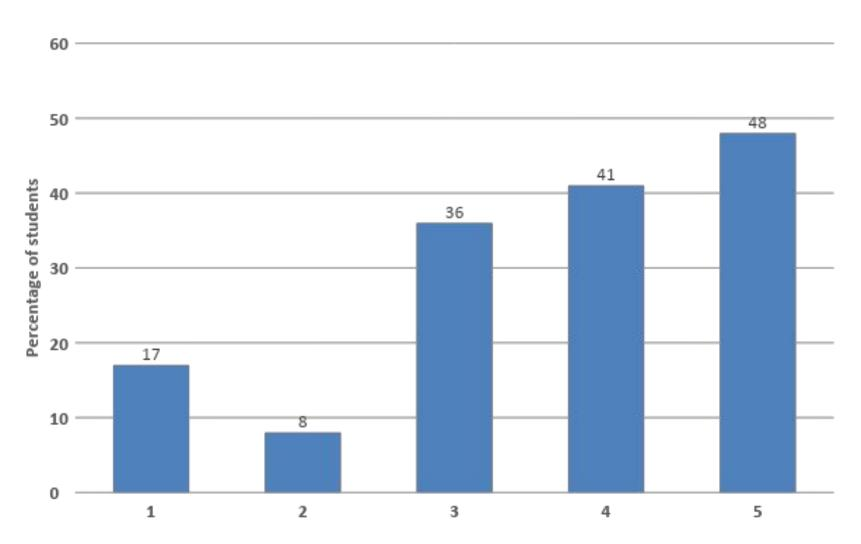


Bombay International School	2015	2016	2017	2018	2019
Number of candidates registered	18	24	28	29	30
Number of candidates who obtained the diploma	18	24	28	29	30
Average points obtained (out of 45)	37	36	39	37	39
Highest points awarded to candidate(s) out of 45	45	42	45	44	44
Average grade obtained by students who passed the diploma (out of 7)	5.75	5.43	6.02	5.84	6.04
Bonus points awarded out of 3	2.11	1.7	2.32	2.14	2.38




% students with 40 or more points (2015 – 2019)

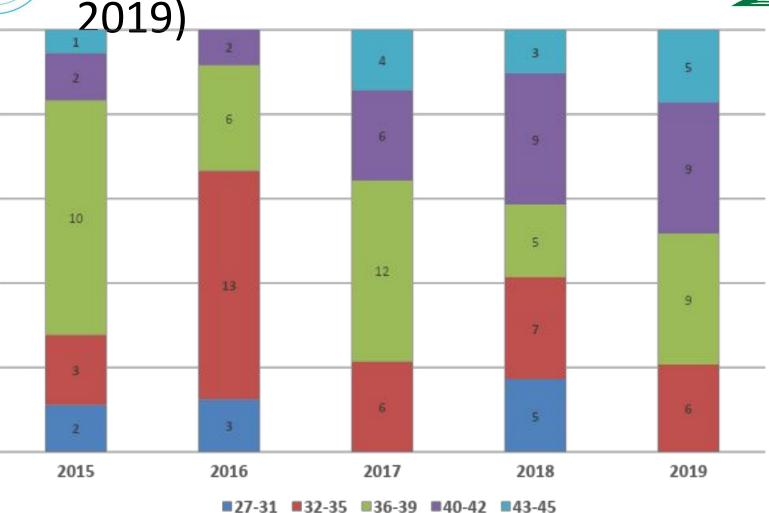






Grade distribution (2015 –

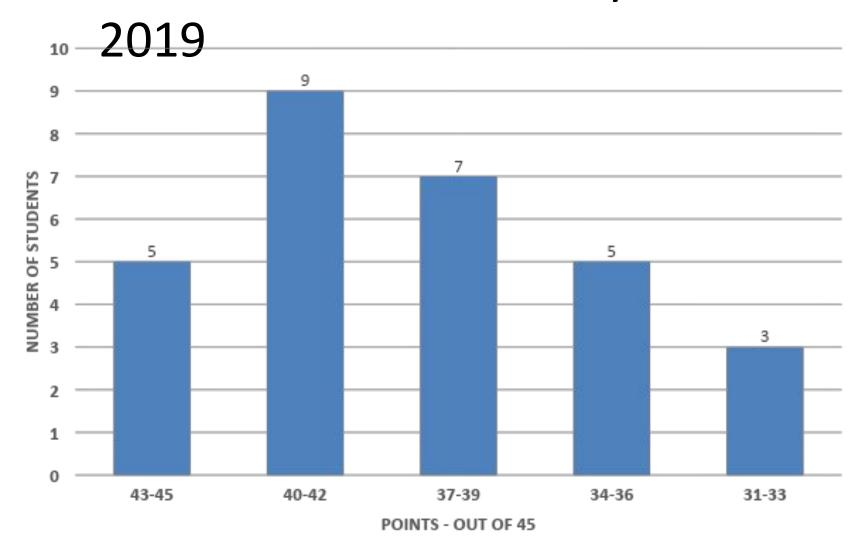








Grade distribution - May





School and World Averages - May 2019



Subject	Number of students	BIS average (out of 7)	World average (out of 7)
English Language & Literature HL	18	6.0	4.96
English Language & Literature SL	11	5.91	5.08
German B SL	2	6.5	5.1
Hindi B SL	2	6.0	5.79
Spanish ab initio SL	25	6.4	4.96
Business Management HL	12	6.08	4.79
Business Management SL	3	6.67	4.75
Economics HL	13	6.46	5.1
Economics SL	1	7.0	4.67



School and World Averages - May 2019 (contd)



Subject	Number of students	BIS average (out of 7)	World average (out of 7)
History HL	5	6.0	4.11
Psychology HL	13	6.0	4.69
Biology HL	4	7.0	4.33
Biology SL	9	6.56	4.17
Chemistry HL	5	6.4	4.5
Chemistry SL	5	6.2	4.0
ESS (Env Sys Soc) SL	5	5.4	4.15
Physics HL	5	6.0	4.65
Physics SL	4	5.25	4.03



School and World Averages - May 2019 (contd)



Subject	Number of students	BIS average (out of 7)	World average (out of 7)
Mathematics HL	9	5.44	4.69
Mathematics SL	13	5.77	4.18
Mathematics Studies SL	7	5.14	4.16
Visual Art	3	5.67	4.26



Grades in the 'CO(2015 - 2019) Theory of Knowledge



Year	Α	В	С	D
2015	3	9	6	0
2016	1	13	9	1
2017	6	14	8	0
2018	4	14	11	0
2019	10	17	2	0

Extended Essay

Year	Α	В	С	D
2015	6	5	7	0
2016	4	10	8	2
2017	9	15	4	0
2018	8	11	10	0
2019	8	14	7	0



We wish our DP 2019 batch all the

best!





































