

# **BIS** Class of 2022 - IBDP RESULTS

This year, IB held a dual route for grading, with schools in some countries taking exams while others awarded grades through non-exam assessment. A total of 173,878 students appeared for the May 2022 IB exams. The average diploma grade achieved by BIS was 6.13.

Average grade was 6.13 out of 7 Average bonus points obtained was 2.4 (Out of a maximum of 3). 18 students achieved a perfect score of 3/3 in the core

20 out of 42 students obtained 40 or more points All 42 students were awarded the Diploma

Four students achieved a perfect score of 45 points. Two students achieved a score of 44 points. Four students achieved a score of 43 points

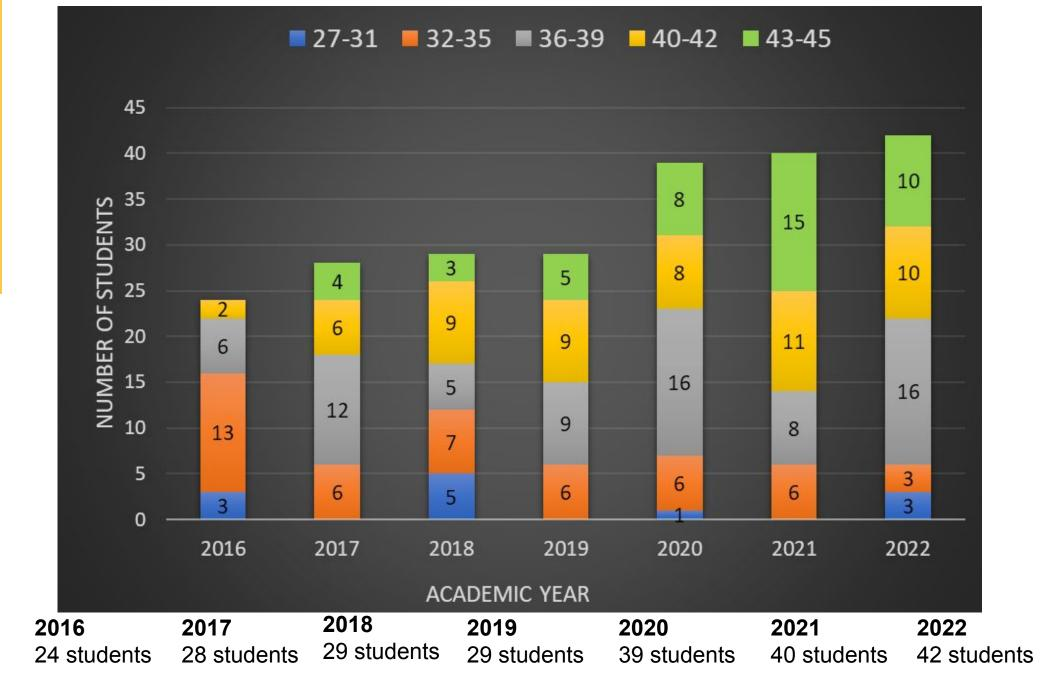
Average score obtained by the class was 39.2 points compared to world average of 31.2 points

At a glance (May 2022)

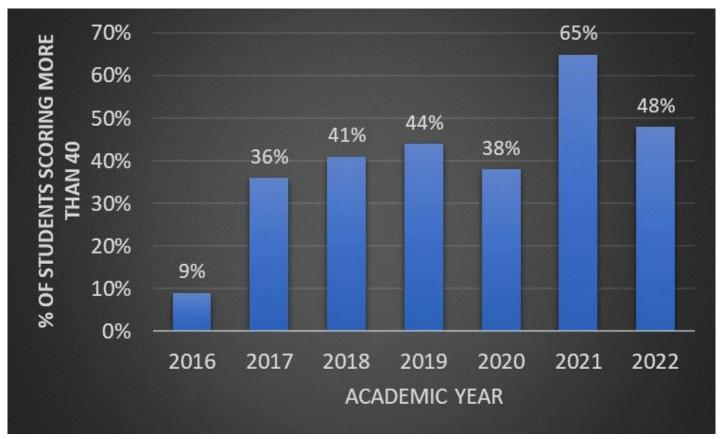
# School statistics May 2016 - 22

Bombay International School	2016	2017	2018	2019	2020	2021	2022
Number of candidates registered for the session	24	28	29	29	39	40	42
Number of candidates who obtained the diploma	24	28	29	29	39	40	42
Average points obtained (out of 45)	35	39	37	39	39	40.3	39.2
Highest Diploma points awarded to a candidate	42	45	44	44	45	45	45
Average grade obtained by students who passed the diploma (out of 7)	5.43	6.02	5.84	6.06	5.91	6.28	6.13

Results 2016-2 Ω  $\frown$ 



# Percentage of students who scored 40 or more out of 45 in 2022



Year	Students	3	2	1	0	Average (Out of 3)
2016	24	2	17	1	0	1.70
2017	28	10	17	1	0	2.32
2018	29	8	17	4	0	2.14
2019	29	12	16	1	0	2.38
2020	39	23	15	1	0	2.60
2021	40	26	13	1	0	2.63
2022	42	18	23	1	0	2.40

18 students obtained 3 bonus points. Exemplary performance in the core in May 2020, 2021 and 2022 represent the educational philosophy of the IB and that of BIS of lifelong learning

## School average vs World average

Students at BIS have **consistently outperformed** the world's average scores over the years.

				Subject (2022)	Number of Candidates	School Average(7)	World Average (7)	N
		School	World Average	GLOBAL POLITICS HL	6	5.33	5.31	
Subject (2022)	Number of Candidates	Average (7)	(7)	GLOBAL POLITICS SL	3	6.67	5.08	
ENGLISH A: Lang and Literature	20	6.05	5.02	PSYCHOLOGY HL	11	6.09	5.07	
HL	20	0.05	5.02	PSYCHOLOGY SL	2	6	4.79	
ENGLISH A: Lang and Literature SL	22	6.23	5.26	BIOLOGY HL	14	6	4.72	
GERMAN B SL	4	6	5.31	BIOLOGY SL	8	5.88	4.56	
HINDI B SL	4	5.75	5.8	CHEMISTRY HL	5	6.2	4.98	
SPANISH AB. SL	34	6.35	5.05	CHEMISTRY SL	18	6.17	4.54	
BUSINESS MANAGEMENT HL	9	6.56	5.24	PHYSICS HL	12	6.33	5.09	
ECONOMICS HL	24	6.25	5.39	PHYSICS SL	7	6	4.64	
ECONOMICS SL	1	6	5.01			-		
	•			MATH AA HL	19	6	5.21	
				MATH AA SL	23	6.26	4.99	

VISUAL ARTS HL ENGLISH

4.83

6

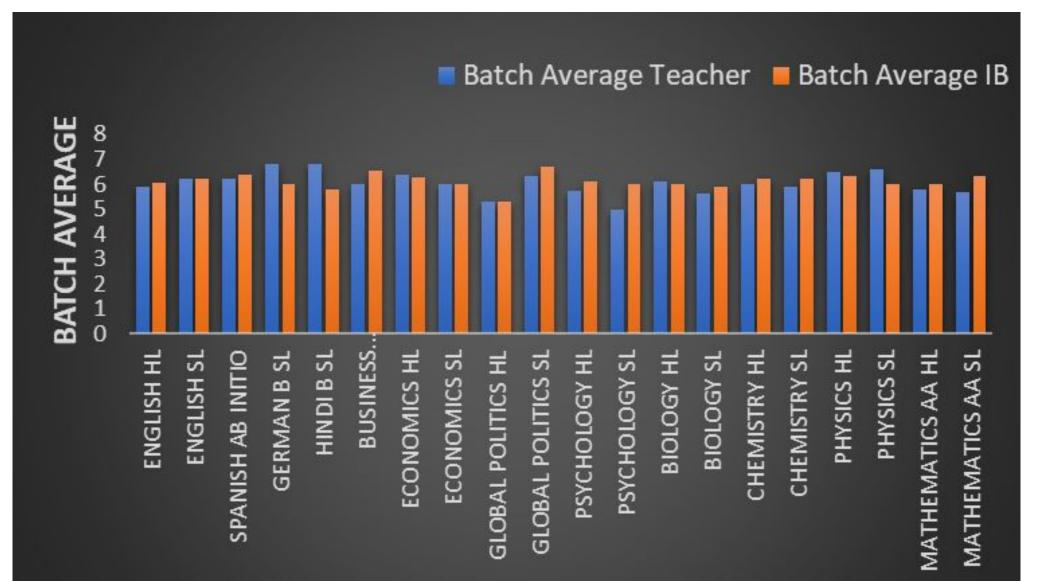
4.44

#### Comparison of School Awarded and IB Awarded SUBJECT Averages 2022

SUBJECT/ LEVEL DP 2022	APRIL PG AVERAGE 2022	FINAL IB AVERAGE 2022
ENGLISH HL	5.90	6.05
ENGLISH SL	6.20	6.20
SPANISH AB INITIO	6.20	6.40
GERMAN B SL	6.80	6.00
HINDI B SL	6.80	5.80
BUSINESS MANAGEMENT HL	6.00	6.56
ECONOMICS HL	6.38	6.25
ECONOMICS SL	6.00	6.00
GLOBAL POLITICS HL	5.30	5.30
GLOBAL POLITICS SL	6.30	6.70
PSYCHOLOGY HL	5.73	6.09
PSYCHOLOGY SL	5.00	6.00

SUBJECT/ LEVEL DP 2022	APRIL PG AVERAGE 2022	FINAL IB AVERAG E 2022
BIOLOGY HL	6.10	6.00
BIOLOGY SL	5.60	5.90
CHEMISTRY HL	6.00	6.20
CHEMISTRY SL	5.90	6.20
PHYSICS HL	6.50	6.30
PHYSICS SL	6.57	6.00
MATHEMATICS AA HL	5.80	6.00
MATHEMATICS AA SL	5.70	6.30

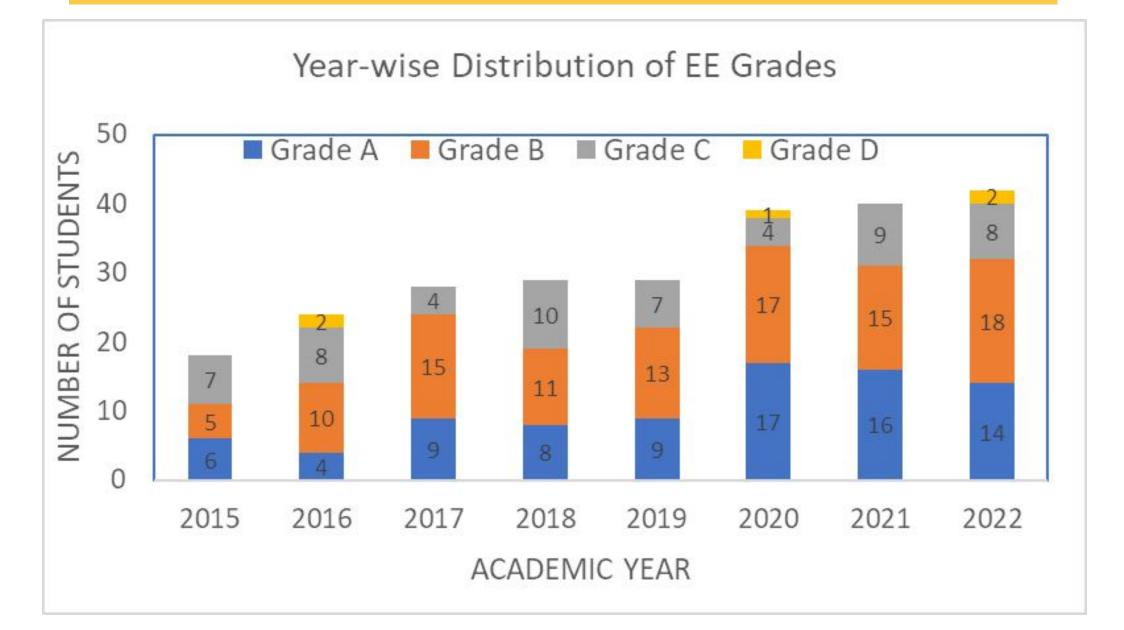
### Comparison - IB final grades versus April PGs

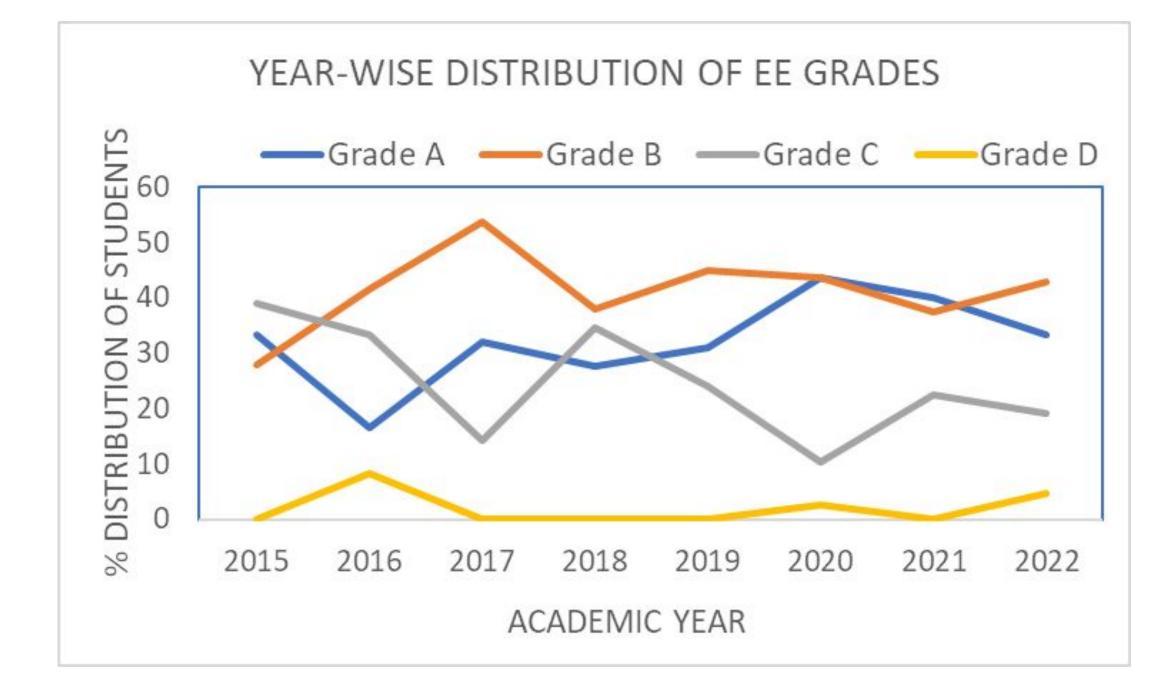


## **EE grades 2015-2022**

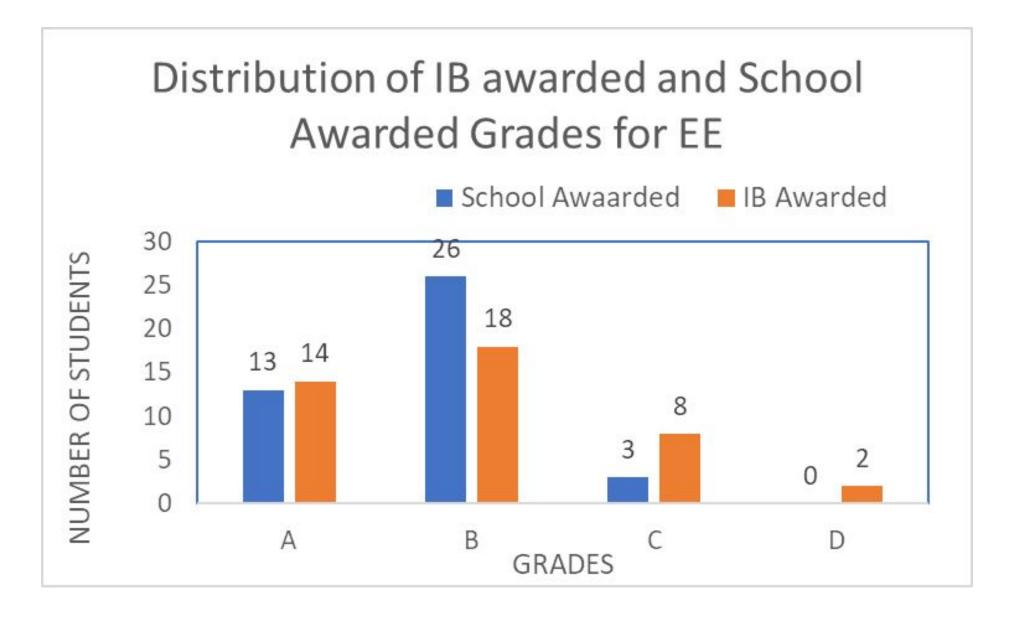
Year	Grade A	Grade B	Grade C	Grade D	No. of students
2015	6	5	7	0	18
2016	4	10	8	2	24
2017	9	15	4	0	28
2018	8	11	10	0	29
2019	9	13	7	0	29
2020	17	17	4	1	39
2021	16	15	9	0	40
2022	14	18	8	2	42

#### Year-wise comparison of EE grades from 2015-2022





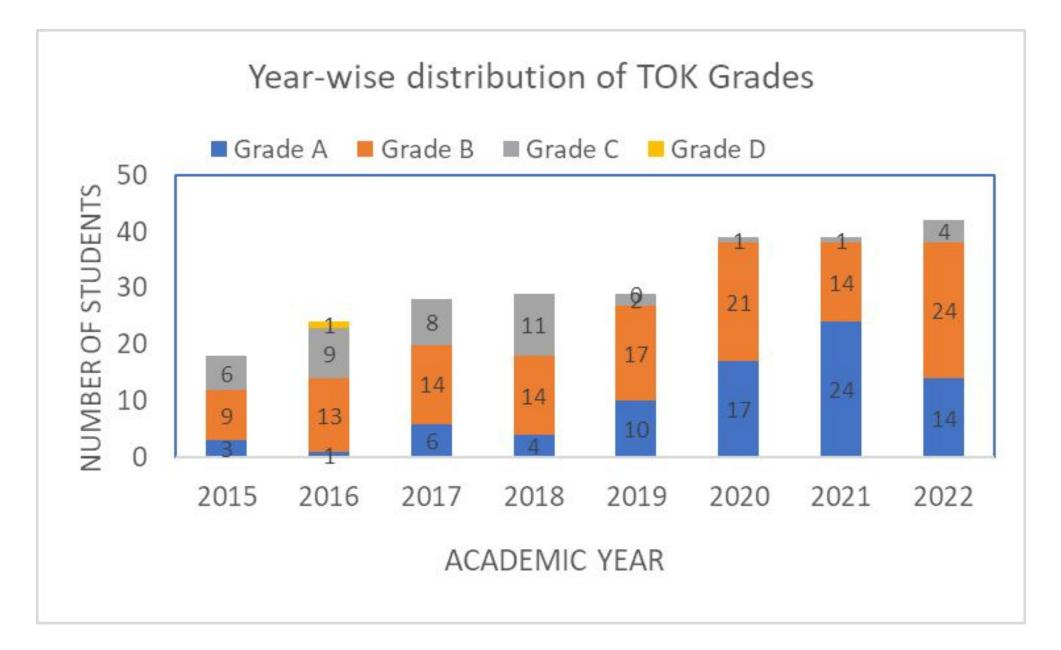
EE: Comparison of IB grades and school predicted grades for 2022



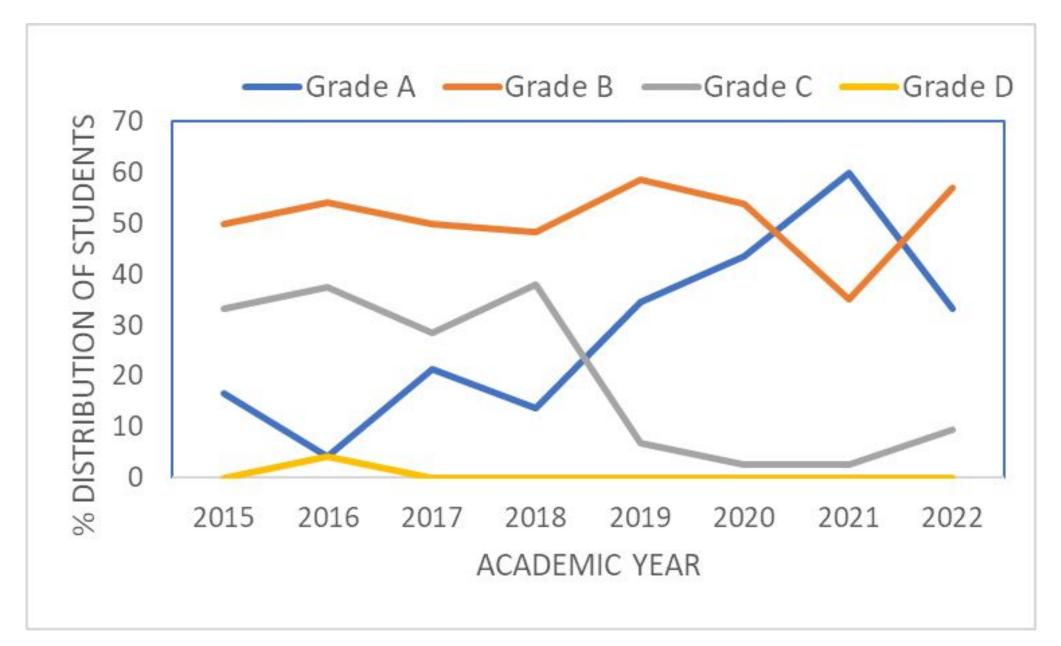
## **TOK grades 2015-2022**

Year	Grade A	Grade B	Grade C	Grade D	No. of students
2015	3	9	6	0	18
2016	1	13	9	1	24
2017	6	14	8	0	28
2018	4	14	11	0	29
2019	10	17	2	0	29
2020	17	21	1	0	39
2021	24	14	1	0	40
2022	14	24	4	0	42

### Year-wise comparison of TOK grades from 2015-2022



## Year-wise comparison of TOK grades from 2015-2022



#### **TOK : Comparison of IB grades and predicted grades for 2022**

